



Rent the equipment. Keep the advice.®

### Underground sprinkler systems.

Installing an underground sprinkler system will be much easier if you start with some basic information and a well thought-out plan.

First, find out your home's water flow rate in gallons per minute (GPM). This will determine how many sprinkler heads you can install and the diameter of the pipe. Get a one-gallon container and time how long it takes to fill with water from your home's outside faucet.

Next, draw a layout of where you need the sprinkler heads, making sure that their spray diameter covers your lawn. Your hardware store can show you which sprinkler heads fit best, and which fittings you'll need. The total GPM of your sprinklers should not exceed 75 percent of your home's total GPM.

Then, to make your job easier, **rent** a trencher and dig a trench at least 9-in. deep, depending on local codes, sloping slightly for drainage. You'll also have several pipes to cut. A tubing cutter is much easier to use and cuts cleaner than a hacksaw. Buy or rent one.





Plate Compactor
Prepare the soil for your
small concrete or paver
project with a vibrating
plate compactor.
Especially effective
on granular soil.







# Handle big jobs faster with portable equipment.



#### **Portable Compressor**

Get work done faster and easier with this air compressor. It comes complete with the air tools you need for just about any job.







#### **Trash Pump**

Move high volumes of trash water from a construction site or backyard project thanks to a heavy-duty 9.0 HP gas engine.



#### **Portable Generator**

Bring power to your next project! Sometimes even the longest extension cords won't work. So when power is out of reach, plug into a reliable, smooth-running, gas-powered electric generator.

A3

### Preparing soil for great gardens.

**Renting** a tiller can make your project run smoother. It loosens soil and prepares ground for new plantings. A tiller also improves drainage and allows plant roots to reach deeper more easily.

So, what should you be looking for in a tiller? Two of the main things you should consider are the size and condition of the land you will be preparing. Smaller tillers may have trouble breaking up large chunks of soil. However, if you need to simply re-till previously prepared land, a smaller electric tiller or cultivator may be the best choice. On the other hand, a large garden tiller is probably your best bet for larger areas or land that has never been cleared.

Just remember that tilling can be strenuous if you use a larger model. In many cases, the lighter the weight, the better.

Smaller tillers are also more maneuverable—a plus when cultivating around existing plant beds. Many models also feature adjustable cultivating depths and tine widths, enhancing maneuverability in tight spots.













# Bring trees and branches down to size.



Stump Grinder
After you take down
trees, eliminate unsightly
stumps in seconds.

Safety Equipment
Protect yourself with our
full line of safety products,
including gloves, dust masks,
ear, head and eye protection.



Chipper/Shredder
Cut a big job down to size and instantly create usable mulch when you clear debris such as branches and small trees. Goes right to your work site.

#### Clean your carpet like the pros... for less!

A well-cleaned carpet not only looks better-it lasts longer and holds fewer built-up allergens that can cause discomfort to sensitive family members.

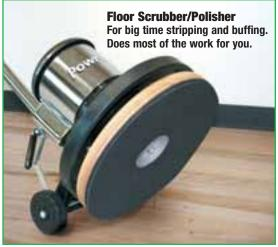
To properly deep-clean a carpet requires a combination of steps and products. Before you begin, equip yourself with the proper chemicals for pretreatment, stain treatment and odor removal, as well as two or three spray bottles and a commercial vacuum.

Finally, rent a heavy-duty Rental One™ extractor. It removes embedded dirt, brightens your carpets and helps protect your carpet from dirt in the future.

Ask about these products as well as all the cleaning solutions you'll need to restore your carpet to near-new condition.









**Floor Finish & Stains** Add a beautiful and durable finish to vour hardwood floors and cabinets.



# Entertain your guests with something special.







### Planning your party.

Proper party planning lets you enjoy the party along with your guests, without worrying over every detail. Here are some questions you should ask yourself ahead of time to make sure your party is a success.

- Do you have enough tables and seating?
- How about tablecloths, napkins, and other linens?
- If your party is happening outside, do you need a covered area or a tent?
- Will you be able to store your food safely?
- Do you have games for the kids so they can entertain themselves?
- For more elegant parties, do you have wedding accents and entryways?
- Do you have enough cooking space? Or do you need extra large grills to accommodate your larger gatherings?

**Rent** all of the great items shown on these pages to make it easier to hold your party and entertain guests. Ask your rental expert for assistance.





**Heavy-duty Outdoor Charcoal Grill** Perfect for backyard parties, fund raisers & catering!







# Plan the event of the season.









#### Party elegance, indoors and out.


Whether you're celebrating a wedding or other event, add sophistication and class to your party by renting elegant party essentials. From attractive serving and dinnerware accessories to furniture and party tents.


Party tents come in an amazing variety of shapes, sizes, and materials, so you have several options available to you. But you should certainly make sure that you get a size large enough to hold all of your guests.

A 20' x 20' tent is big enough for around 40 people. Or, for larger events, a 40' x 50' tent can comfortably accommodate up to 150 people. Just keep in mind that, if you also add a dance floor, bar, or dining tables, the tent will hold fewer people. Speak with one of our rental experts if you need help making a decision.

Most tents are very easy to set up, requiring few tools more than a hammer to stake the tent to the ground. Tent setup may also be available. Ask one of our rental experts for help.









**Silver Trays and Serving Pieces** 

Add a touch of elegance to any party with a silver tray or serving pieces. From intimate gatherings to formal affairs, find the silver piece that will beautifully accent your special occasion.

# Set the stage for a memorable occasion.



**Portable Bar** A portable bar adds elegance to your event in a way that a refreshment table can't match.







## **GRAND RENTAL STATION**

8600 W. BRYN MAWR CHICAGO, IL 60631 PRSRTSTD U.S. POSTAGE

**POSTAL CUSTOMER** 

**PAID**TRUE VALUE

1262 S Bridge Street
Yorkville IL 60560
Phone (630) 553-3111
www.grandrental.com/yorkville
grs1262@sbcglobal.net

### OUR JOB IS TO MAKE YOUR JOB EASIER!

### Make us your first stop when planning a project or party.











©2012 by TRUE VALUE® COMPANY. Prices advertised herein are True Value Company's suggested rental rates. Individual retailers determine prices, terms and rental assortment which may vary. All products advertised may not be available for rental at every True Value retailer. Individual retailers reserve the right to limit quantities, correct pricing errors, obtain credit approval and accept any or all credit cards. Rental quantities may be limited if an advertised item is not available due to rentals exceeding anticipated demand, space limitations, ledivery problems or other circumstances beyond the individual retailer's control. Some items may be prohibited for rental by state or local laws. Manufacturers and models may vary by location. Prevailing taxes will be added to prices. Not responsible for omissions or typographical errors. See individual retailers for details.

